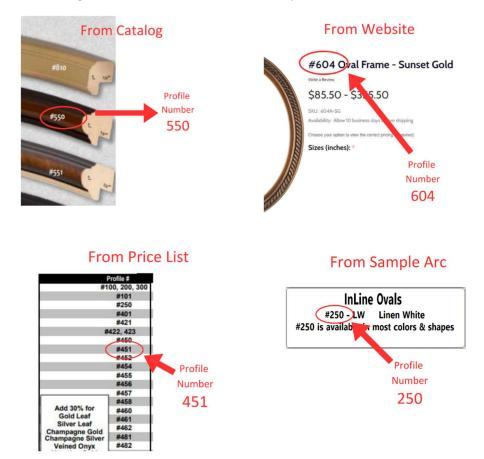
How to Enter InLine Oval Products into FrameReady

To enter InLine Ovals products into FrameReady you will need to know:

1. Profile Number

o A 3-digit number that is listed with frame picture.



2. Shape Code

o Each shape has a letter assigned to it. You will need to know the letter for that shape.



3. Size Code

- Only Standard sizes are found in the Point of Sales software. Use the chart to determine the Size code
- o If the desired size is not listed, it may be available as a custom size.
 - Page 11 of the pricelist has custom pricing
 - Or contact our Sales team 1-800-456-1232 or sales@inlineovals.com

Ova	ls
Size	Code
3.5x5	0305
4x5	0405
5x7	0507
6x8	0608
8x10	0810
9x12	0912
9x13	0913
10.5x13.5	1013
11×14	1114
12x16	1216
12x20	1220
13.5x16.5	1316
14x17	1417
13.5x19.9	1319
14x20	1420
16x20	1620
18x24	1824
20x24	2024
22x28	2228
24x30	2430
24x36	2436
30x36	3036
30x40	3040

Circles	
Size	Code
4x4	0404
5x5	0505
6x6	0606
7x7	0707
8x8	0808
9x9	0909
10x10	1010
11x11	1111
12x12	1212
13x13	1313
14x14	1414
15x15	1515
16x16	1616
17x17	1717
18x18	1818
20x20	2020
22x22	2222
24x24	2424
26x26	2626
28x28	2828
30x30	3030
35x35	3535

Rectangles	
Size	Code
3.5x5	0305
4x5	0405
5x7	0507
6x8	0608
8x10	0810
9x12	0912
9x13	0913
11x14	1114
12x16	1216
12x20	1220
14x17	1417
14x20	1420
16x20	1620
18x24	1824
20x24	2024
22x28	2228
24x30	2430
24x36	2436
30x36	3036
30x40	3040

Round Corner Rectangles		
3.5x5	0305	
4x5	0405	
5x7	0507	
6x8	0608	
8x10	0810	
9x12	0912	
9x13	0913	
11x14	1114	
12x16	1216	
12x20	1220	
14x17	1417	
14x20	1420	
16x20	1620	
18x24	1824	
20x24	2024	
22x28	2228	
24x30	2430	
24x36	2436	
30x36	3036	
30x40	3040	

Octagons		
Size	Code	
87/8 x 12 11/16	0913	
9 5/8 x 15 11/16	1016	
10 5/8 x 17 11/16	1118	
11 3/4 x 19 15/16	1220	

Cathedrals	
Size	Code
5x7	0507
6x14	0614
10x16	1016
11.5x19.6	1119

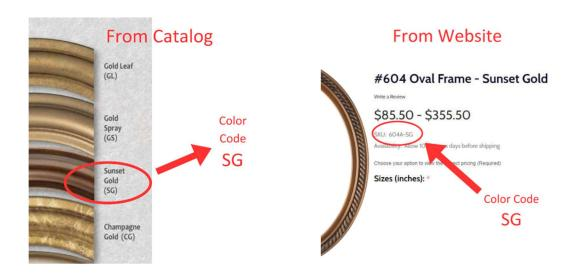
Hearts	
Size	Code
6x6	0606
9x9	0909
14x14	1414
19x19	1919

Oblongs	
Size	Code
6x14	0614
12x20	1220

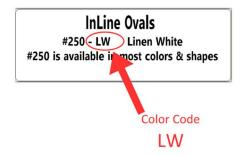
Hexagons		
Size	Code	
9 5/8 x 14 11/16	1015	
12x20	1220	
14x24	1424	

4. Color Code

• The color code is 2 or 3 letters found after the Name, or at the end of the SKU.



From Sample Arc



Enter this information into FrameReady:

The Product ID is listed in FrameReady in the following order:

IO, Profile Number, Shape, Size, Color Code

i.e.: Profile 852 Oval Frame 16" x 20" in Gold Spray - IO852A1620GS